3SU1102-6AA50-1AA0

Data sheet



Indicator lights, 22 mm, round, plastic, blue, lens, smooth, with holder, LED module, with integrated LED 24 V AC/DC, screw terminal





product brand name	SIRIUS ACT
product designation	Indicator lights
design of the product	Complete unit
product type designation	3SU1
product line	Plastic, black, 22 mm
manufacturer's article number	
of supplied LED module	3SU1401-1BB50-1AA0
 of the supplied holder 	3SU1550-0AA10-0AA0
 of supplied repeater 	3SU1001-6AA50-0AA0
Enclosure	
number of command points	1
Actuator	
product extension optional light source	Yes
color	
of the actuating element	blue
material of the actuating element	plastic
shape of the actuating element	round
outer diameter of the actuating element	29.45 mm
Front ring	
product component front ring	No
Holder	
material of the holder	Plastic
Display	
number of LED modules	1
General technical data	
product component light source	Yes
insulation voltage rated value	320 V
degree of pollution	3
surge voltage resistance rated value	4 kV
protection class IP	IP66, IP67, IP69(IP69K)
protection class IP of the terminal	IP20
degree of protection NEMA rating	1, 2, 3, 3R, 4, 4X, 12, 13
shock resistance	
 according to IEC 60068-2-27 	sinusoidal half-wave 15g / 11 ms
 for railway applications according to EN 61373 	Category 1, Class B
vibration resistance	
 according to IEC 60068-2-6 	10 500 Hz: 5g

- for reilural applications according to EN C1272	Catagory 1 Class B
• for railway applications according to EN 61373	Category 1, Class B
reference code according to IEC 81346-2	P
Substance Prohibitance (Date)	10/01/2014
SVHC substance name	Lead monoxide (lead oxide) - 1317-36-8
Weight	40 g
Supply voltage	
type of voltage of the supply voltage of the light source	AC/DC
supply voltage of the light source at AC	
at 50 Hz rated value	24 V
at 60 Hz rated value	24 V
at 60 Hz rated value	24 24 V
supply voltage of the light source at DC rated value	
•	24 V
•	24 24 V
relative negative tolerance of the supply voltage	20 %
relative positive tolerance of the supply voltage	20 %
Control circuit/ Control	
inrush current maximum	2 A
Connections/ Terminals	
type of electrical connection	other
of modules and accessories	Screw-type terminal
type of connectable conductor cross-sections	
solid with core end processing	2x (0.5 0.75 mm²)
 solid without core end processing 	2x (1.0 1.5 mm²)
finely stranded with core end processing	2x (0.5 1.5 mm²)
finely stranded without core end processing	2x (1,0 1,5 mm²)
• for AWG cables	2x (18 14)
tightening torque of the screws in the bracket	1 1.2 N·m
tightening torque with screw-type terminals	0.8 0.9 N·m
Lamp	
type of light source	LED
• • • • • • • • • • • • • • • • • • • •	hluo
color of the light source	blue
color of the light source	280 710 mcd
light intensity	
light intensity Ambient conditions	
light intensity Ambient conditions ambient temperature	280 710 mcd
Iight intensity Ambient conditions ambient temperature • during operation	280 710 mcd -25 +70 °C
light intensity Ambient conditions ambient temperature • during operation • during storage	280 710 mcd -25 +70 °C -40 +80 °C
Iight intensity Ambient conditions ambient temperature • during operation	280 710 mcd -25 +70 °C
light intensity Ambient conditions ambient temperature • during operation • during storage environmental category during operation according to IEC	280 710 mcd -25 +70 °C -40 +80 °C 3M6, 3S2, 3B2, 3K6 (with relative air humidity of 10 95%, no condensation in
light intensity Ambient conditions ambient temperature • during operation • during storage environmental category during operation according to IEC 60721	280 710 mcd -25 +70 °C -40 +80 °C 3M6, 3S2, 3B2, 3K6 (with relative air humidity of 10 95%, no condensation in
light intensity Ambient conditions ambient temperature • during operation • during storage environmental category during operation according to IEC 60721 Environmental footprint	-25 +70 °C -40 +80 °C 3M6, 3S2, 3B2, 3K6 (with relative air humidity of 10 95%, no condensation in operation permitted for all devices behind front panel)
light intensity Ambient conditions ambient temperature • during operation • during storage environmental category during operation according to IEC 60721 Environmental footprint Environmental Product Declaration(EPD)	-25 +70 °C -40 +80 °C 3M6, 3S2, 3B2, 3K6 (with relative air humidity of 10 95%, no condensation in operation permitted for all devices behind front panel) Yes
light intensity Ambient conditions ambient temperature • during operation • during storage environmental category during operation according to IEC 60721 Environmental footprint Environmental Product Declaration(EPD) Global Warming Potential [CO2 eq] total	280 710 mcd -25 +70 °C -40 +80 °C 3M6, 3S2, 3B2, 3K6 (with relative air humidity of 10 95%, no condensation in operation permitted for all devices behind front panel) Yes 0.787 kg
light intensity Ambient conditions ambient temperature • during operation • during storage environmental category during operation according to IEC 60721 Environmental footprint Environmental Product Declaration(EPD) Global Warming Potential [CO2 eq] total Global Warming Potential [CO2 eq] during manufacturing	280 710 mcd -25 +70 °C -40 +80 °C 3M6, 3S2, 3B2, 3K6 (with relative air humidity of 10 95%, no condensation in operation permitted for all devices behind front panel) Yes 0.787 kg 0.566 kg
light intensity Ambient conditions ambient temperature • during operation • during storage environmental category during operation according to IEC 60721 Environmental footprint Environmental Product Declaration(EPD) Global Warming Potential [CO2 eq] total Global Warming Potential [CO2 eq] during manufacturing Global Warming Potential [CO2 eq] during operation	280 710 mcd -25 +70 °C -40 +80 °C 3M6, 3S2, 3B2, 3K6 (with relative air humidity of 10 95%, no condensation in operation permitted for all devices behind front panel) Yes 0.787 kg 0.566 kg 0.235 kg
light intensity Ambient conditions ambient temperature • during operation • during storage environmental category during operation according to IEC 60721 Environmental footprint Environmental Product Declaration(EPD) Global Warming Potential [CO2 eq] total Global Warming Potential [CO2 eq] during manufacturing Global Warming Potential [CO2 eq] during operation Global Warming Potential [CO2 eq] after end of life	280 710 mcd -25 +70 °C -40 +80 °C 3M6, 3S2, 3B2, 3K6 (with relative air humidity of 10 95%, no condensation in operation permitted for all devices behind front panel) Yes 0.787 kg 0.566 kg 0.235 kg -0.015 kg
light intensity Ambient conditions ambient temperature • during operation • during storage environmental category during operation according to IEC 60721 Environmental footprint Environmental Product Declaration(EPD) Global Warming Potential [CO2 eq] total Global Warming Potential [CO2 eq] during manufacturing Global Warming Potential [CO2 eq] during operation Global Warming Potential [CO2 eq] after end of life Siemens Eco Profile (SEP)	280 710 mcd -25 +70 °C -40 +80 °C 3M6, 3S2, 3B2, 3K6 (with relative air humidity of 10 95%, no condensation in operation permitted for all devices behind front panel) Yes 0.787 kg 0.566 kg 0.235 kg -0.015 kg
light intensity Ambient conditions ambient temperature • during operation • during storage environmental category during operation according to IEC 60721 Environmental Froduct Declaration(EPD) Global Warming Potential [CO2 eq] total Global Warming Potential [CO2 eq] during manufacturing Global Warming Potential [CO2 eq] during operation Global Warming Potential [CO2 eq] after end of life Siemens Eco Profile (SEP) Installation/ mounting/ dimensions	280 710 mcd -25 +70 °C -40 +80 °C 3M6, 3S2, 3B2, 3K6 (with relative air humidity of 10 95%, no condensation in operation permitted for all devices behind front panel) Yes 0.787 kg 0.566 kg 0.235 kg -0.015 kg Siemens EcoTech
light intensity Ambient conditions ambient temperature • during operation • during storage environmental category during operation according to IEC 60721 Environmental Froduct Declaration(EPD) Global Warming Potential [CO2 eq] total Global Warming Potential [CO2 eq] during manufacturing Global Warming Potential [CO2 eq] during operation Global Warming Potential [CO2 eq] after end of life Siemens Eco Profile (SEP) Installation/ mounting/ dimensions fastening method	280 710 mcd -25 +70 °C -40 +80 °C 3M6, 3S2, 3B2, 3K6 (with relative air humidity of 10 95%, no condensation in operation permitted for all devices behind front panel) Yes 0.787 kg 0.566 kg 0.235 kg -0.015 kg Siemens EcoTech front plate mounting
light intensity Ambient conditions ambient temperature • during operation • during storage environmental category during operation according to IEC 60721 Environmental Froduct Declaration(EPD) Global Warming Potential [CO2 eq] total Global Warming Potential [CO2 eq] during manufacturing Global Warming Potential [CO2 eq] during operation Global Warming Potential [CO2 eq] after end of life Siemens Eco Profile (SEP) Installation/ mounting/ dimensions fastening method • of modules and accessories	280 710 mcd -25 +70 °C -40 +80 °C 3M6, 3S2, 3B2, 3K6 (with relative air humidity of 10 95%, no condensation in operation permitted for all devices behind front panel) Yes 0.787 kg 0.566 kg 0.235 kg -0.015 kg Siemens EcoTech front plate mounting Front plate mounting
light intensity Ambient conditions ambient temperature • during operation • during storage environmental category during operation according to IEC 60721 Environmental Froduct Declaration(EPD) Global Warming Potential [CO2 eq] total Global Warming Potential [CO2 eq] during manufacturing Global Warming Potential [CO2 eq] during operation Global Warming Potential [CO2 eq] after end of life Siemens Eco Profile (SEP) Installation/ mounting/ dimensions fastening method • of modules and accessories height	280 710 mcd -25 +70 °C -40 +80 °C 3M6, 3S2, 3B2, 3K6 (with relative air humidity of 10 95%, no condensation in operation permitted for all devices behind front panel) Yes 0.787 kg 0.566 kg 0.235 kg -0.015 kg Siemens EcoTech front plate mounting Front plate mounting Front plate mounting 40 mm
light intensity Ambient conditions ambient temperature • during operation • during storage environmental category during operation according to IEC 60721 Environmental footprint Environmental Product Declaration(EPD) Global Warming Potential [CO2 eq] total Global Warming Potential [CO2 eq] during manufacturing Global Warming Potential [CO2 eq] during operation Global Warming Potential [CO2 eq] after end of life Siemens Eco Profile (SEP) Installation/ mounting/ dimensions fastening method • of modules and accessories height width	280 710 mcd -25 +70 °C -40 +80 °C 3M6, 3S2, 3B2, 3K6 (with relative air humidity of 10 95%, no condensation in operation permitted for all devices behind front panel) Yes 0.787 kg 0.566 kg 0.235 kg -0.015 kg Siemens EcoTech front plate mounting Front plate mounting Front plate mounting 40 mm 30 mm
light intensity Ambient conditions ambient temperature • during operation • during storage environmental category during operation according to IEC 60721 Environmental footprint Environmental Product Declaration(EPD) Global Warming Potential [CO2 eq] total Global Warming Potential [CO2 eq] during manufacturing Global Warming Potential [CO2 eq] during operation Global Warming Potential [CO2 eq] after end of life Siemens Eco Profile (SEP) Installation/ mounting/ dimensions fastening method • of modules and accessories height width shape of the installation opening	280 710 mcd -25 +70 °C -40 +80 °C 3M6, 3S2, 3B2, 3K6 (with relative air humidity of 10 95%, no condensation in operation permitted for all devices behind front panel) Yes 0.787 kg 0.566 kg 0.235 kg -0.015 kg Siemens EcoTech front plate mounting Front plate mounting Front plate mounting 40 mm 30 mm round
light intensity Ambient conditions ambient temperature • during operation • during storage environmental category during operation according to IEC 60721 Environmental Product Declaration(EPD) Global Warming Potential [CO2 eq] total Global Warming Potential [CO2 eq] during manufacturing Global Warming Potential [CO2 eq] during operation Global Warming Potential [CO2 eq] after end of life Siemens Eco Profile (SEP) Installation/ mounting/ dimensions fastening method • of modules and accessories height width shape of the installation opening mounting diameter	280 710 mcd -25 +70 °C -40 +80 °C 3M6, 3S2, 3B2, 3K6 (with relative air humidity of 10 95%, no condensation in operation permitted for all devices behind front panel) Yes 0.787 kg 0.566 kg 0.235 kg -0.015 kg Siemens EcoTech front plate mounting Front plate mounting Front plate mounting 40 mm 30 mm round 22.3 mm
light intensity Ambient conditions ambient temperature • during operation • during storage environmental category during operation according to IEC 60721 Environmental Froduct Declaration(EPD) Global Warming Potential [CO2 eq] total Global Warming Potential [CO2 eq] during manufacturing Global Warming Potential [CO2 eq] during operation Global Warming Potential [CO2 eq] after end of life Siemens Eco Profile (SEP) Installation/ mounting/ dimensions fastening method • of modules and accessories height width shape of the installation opening mounting diameter positive tolerance of installation diameter	280 710 mcd -25 +70 °C -40 +80 °C 3M6, 3S2, 3B2, 3K6 (with relative air humidity of 10 95%, no condensation in operation permitted for all devices behind front panel) Yes 0.787 kg 0.566 kg 0.235 kg -0.015 kg Siemens EcoTech front plate mounting Front plate mounting 40 mm 30 mm round 22.3 mm 0.4 mm
light intensity Ambient conditions ambient temperature • during operation • during storage environmental category during operation according to IEC 60721 Environmental Froduct Declaration(EPD) Global Warming Potential [CO2 eq] total Global Warming Potential [CO2 eq] during manufacturing Global Warming Potential [CO2 eq] during operation Global Warming Potential [CO2 eq] after end of life Siemens Eco Profile (SEP) Installation/ mounting/ dimensions fastening method • of modules and accessories height width shape of the installation opening mounting diameter positive tolerance of installation diameter mounting height	280 710 mcd -25 +70 °C -40 +80 °C 3M6, 3S2, 3B2, 3K6 (with relative air humidity of 10 95%, no condensation in operation permitted for all devices behind front panel) Yes 0.787 kg 0.566 kg 0.235 kg -0.015 kg Siemens EcoTech front plate mounting Front plate mounting 40 mm 30 mm round 22.3 mm 0.4 mm 11.8 mm
light intensity Ambient conditions ambient temperature • during operation • during storage environmental category during operation according to IEC 60721 Environmental Froduct Declaration(EPD) Global Warming Potential [CO2 eq] total Global Warming Potential [CO2 eq] during manufacturing Global Warming Potential [CO2 eq] during operation Global Warming Potential [CO2 eq] after end of life Siemens Eco Profile (SEP) Installation/ mounting/ dimensions fastening method • of modules and accessories height width shape of the installation opening mounting diameter positive tolerance of installation diameter mounting height installation width	280 710 mcd -25 +70 °C -40 +80 °C 3M6, 3S2, 3B2, 3K6 (with relative air humidity of 10 95%, no condensation in operation permitted for all devices behind front panel) Yes 0.787 kg 0.566 kg 0.235 kg -0.015 kg Siemens EcoTech front plate mounting Front plate mounting 40 mm 30 mm round 22.3 mm 0.4 mm 11.8 mm 29.5 mm
light intensity Ambient conditions ambient temperature • during operation • during storage environmental category during operation according to IEC 60721 Environmental Froduct Declaration(EPD) Global Warming Potential [CO2 eq] total Global Warming Potential [CO2 eq] during manufacturing Global Warming Potential [CO2 eq] during operation Global Warming Potential [CO2 eq] after end of life Siemens Eco Profile (SEP) Installation/ mounting/ dimensions fastening method • of modules and accessories height width shape of the installation opening mounting diameter positive tolerance of installation diameter mounting height installation width installation depth	280 710 mcd -25 +70 °C -40 +80 °C 3M6, 3S2, 3B2, 3K6 (with relative air humidity of 10 95%, no condensation in operation permitted for all devices behind front panel) Yes 0.787 kg 0.566 kg 0.235 kg -0.015 kg Siemens EcoTech front plate mounting Front plate mounting 40 mm 30 mm round 22.3 mm 0.4 mm 11.8 mm 29.5 mm







Confirmation





Test Certificates

other

Environment

Type Test Certificates/Test Report

Confirmation







Environmental Confirmations

Information on the packaging

https://support.industry.siemens.com/cs/ww/en/view/109813875

Information- and Downloadcenter (Catalogs, Brochures,...)

https://www.siemens.com/ic10

Industry Mall (Online ordering system)

https://mall.industry.siemens.com/mall/en/en/Catalog/product?mlfb=3SU1102-6AA50-1AA0

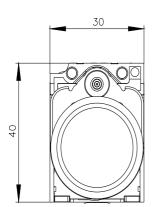
Cax online generator

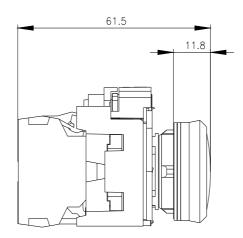
http://support.automation.siemens.com/WW/CAXorder/default.aspx?lang=en&mlfb=3SU1102-6AA50-1AA0

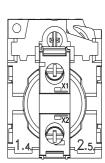
Service&Support (Manuals, Certificates, Characteristics, FAQs,...)
https://support.industry.siemens.com/cs/ww/en/ps/3SU1102-6AA50-1AA0

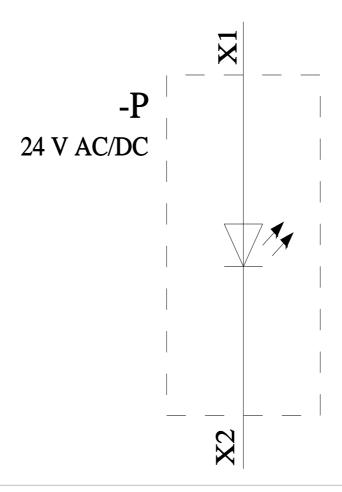
Image database (product images, 2D dimension drawings, 3D models, device circuit diagrams, EPLAN macros, ...)

http://www.automation.siemens.com/bilddb/cax_de.aspx?mlfb=3SU1102-6AA50-1AA0&lang=en









last modified: 3/11/2024 🖸