SIEMENS

Data sheet

3LD3454-0TK53



Load disconnector 3LD3, lu 63 A Main switch 3-pole Rated operating capacity at AC-23 A at 400V 22.0 kW Front plate mounting Basic switch with Central hole mounting 22.5mm Toggle drive red / yellow 66x66 mm

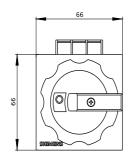
Model		
product brand name	SENTRON	
product designation	Switch disconnector	
design of the product	EMERGENCY-STOP switch	
display version for switch position indicator manual operation	1 ON - 0 OFF	
type of switch	front mounted	
design of the actuating element	Short rotary knob	
color of the actuating element	red	
design of handle	rotary operating mechanism, red/yellow	
type of the driving mechanism motor drive	No	
General technical data		
number of poles	3	
number of poles note	3	
mechanical service life (operating cycles) typical	100 000	
electrical endurance (operating cycles)		
• at AC-23 A at 690 V	6 000	
operating frequency maximum	50 1/h	
degree of pollution	3	
Voltage		
insulation voltage rated value	690 V	
surge voltage resistance rated value	6 kV	
operating voltage		
 at AC rated value 	690 V	
operating frequency rated value		
• minimum	50 Hz	
• maximum	60 Hz	
Protection class		
protection class IP	IP65	
degree of protection NEMA rating	1, 3R, 4X, 12	
protection class IP on the front	IP65	
Dissipation		
power loss [W] for rated value of the current at AC in hot operating state per pole	4.5 W	
Main circuit		
operational current		
• at AC-21 at 690 V rated value	63 A	
• at AC-21 A at 240 V rated value	63 A	
• at AC-21 A at 400 V rated value	63 A	
• at AC-21 A at 440 V rated value	63 A	

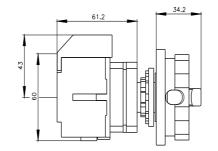
• at AC-23 A at 400 V rated value	43 A
operating power	
at AC-23 A at 240 V rated value	11 kW
at AC-23 A at 400 V rated value	22 kW
at AC-23 A at 440 V rated value	22 kW
at AC-23 A at 690 V rated value	19 kW
at AC-3 at 240 V rated value	11 kW
at AC-3 at 400 V rated value	19 kW
at AC-3 at 690 V rated value	15 kW
Auxiliary circuit	
number of CO contacts for auxiliary contacts	0
number of NC contacts for auxiliary contacts	0
number of NO contacts for auxiliary contacts	0
operating voltage of auxiliary contacts at AC maximum	500 V
continuous current of the auxiliary contact rated value	10 A
insulation voltage of the auxiliary switch rated value	500 V
Suitability	
suitability for use main switch	Yes
suitability for use switch disconnector	Yes
suitability for use EMERGENCY OFF switch	Yes
suitability for use safety switch	Yes
suitability for use maintenance/repair switch	Yes
Product details	
special product feature	Can be locked in zero position
product feature can be locked into OFF position	Yes
accessories	
product extension optional	
motor drive	No
voltage trigger	No
number of connectable NC contacts for auxiliary contacts attachable maximum	2
number of connectable NO contacts for auxiliary contacts attachable maximum	4
number of connectable CO contacts for auxiliary contacts attachable maximum	0
number of bracket locks maximum	3
hasp thickness of the bracket locks	4 8 mm
Short circuit	
conditional short-circuit current with line-side fuse protection	
at 440 V by gG fuse rated value	10 kA
• at 690 V by gG fuse rated value	6 kA
let-through current with closed switch	
 at 240 V for combination switch + gG fuse maximum 	6 kA
 at 440 V for combination switch + gG fuse maximum 	6 kA
 at 690 V for combination switch + gG fuse maximum permissible 	6 kA
I2t value with closed switch	
• at 240 V for combination switch + gG fuse maximum	21 kA2.s
 at 440 V for combination switch + gG fuse maximum 	21 kA2.s
● at 690 V for combination switch + gG fuse maximum	21 kA2.s
design of the fuse link	
• for short-circuit protection of the main circuit required	fuse gL/gG: 63 A
for short-circuit protection of the auxiliary switch required	fuse gL/gG: 10 A
operational current of upstream fuse rated value	63 A
according UL	
operational current at AC according to UL 508/UL 60947-4-1 rated value	63 A
operating voltage at AC at 50/60 Hz according to UL 508/UL 60947-4-1 rated value	600 V
active power [hp] at AC at 480 V according to UL 508/UL 60947-4-1 rated value	25
	30

60947-4-1 rated value	_
short-time withstand current (SCCR) at 600 V according to UL 508/UL 60947-4-1	5 kA
continuous current of upstream fuse according to UL rated value	50 A
type of fuse according to UL	RK5
Connections	
AWG number as coded connectable conductor cross section solid maximum	
•	6
•	14
type of connectable conductor cross-sections for copper conductor	
• solid	1x (2.5 to 16 mm ²)
 finely stranded with core end processing 	1x (2.516 mm²)
• stranded	1x (2.5 to 16 mm ²)
type of connectable conductor cross-sections for auxiliary contacts	
• solid	2x (0.75 2.5 mm²), 1x 4 mm²
 finely stranded with core end processing 	2x (0.75 1.5 mm²), 1x 2.5 mm²
stranded	2x (0.75 2.5 mm²), 1x 4 mm²
type of electrical connection	
 for main current circuit 	box terminal
 for auxiliary contacts 	Box terminals
lechanical Design	
height	60 mm
width	36 mm
depth	114 mm
type of device	fixed mounting
fastening method	Built-in unit fixed-mounted version
fastening method	
4-hole front mounting	No
front mounting with central attachment	Yes
• rail mounting	No
net weight	200 g
invironmental conditions	
ambient temperature during operation	05.10
• minimum	-25 °C
maximum	55 °C
ambient temperature during storage	-25 °C
● minimum ● maximum	-25 °C 55 °C
maximum Approvals Certificates	
General Product Approval	
Confirmation	
UK CE CA CE EG-Konf.	• • • • • • • • • • • • • • • • • • •
EG-Konf.	
other Environment	
other Environment Miscellaneous Confirmation Environmental firmation	I Con- Environmental Con-
Miscellaneous Confirmation Environmenta	I Con- Environmental Con-
Miscellaneous Confirmation Environmenta	I Con- Environmental Con-
Miscellaneous Confirmation Environmenta	I Con- Environmental Con-

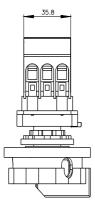
Further information Information on the packaging <u>https://support.industry.siemens.com/cs/ww/en/view/109813875</u> Information- and Downloadcenter (Catalogs, Brochures,...) <u>http://www.siemens.com/lowvoltage/catalogs</u> Industry Mall (Online ordering system) https://mall.industry.siemens.com/mall/en/en/Catalog/product?mlfb=3LD3454-0TK53 Service&Support (Manuals, Certificates, Characteristics, FAQs,...) https://support.industry.siemens.com/cs/ww/en/ps/3LD3454-0TK53 Image database (product images, 2D dimension drawings, 3D models, device circuit diagrams, ...) http://www.automation.siemens.com/bilddb/cax_en.aspx?mlfb=3LD3454-0TK53

CAx-Online-Generator http://www.siemens.com/cax Tender specifications http://www.siemens.com/specifications









last modified:

6/20/2023 🖸