## **SIEMENS**

Data sheet 3LD2103-0TK53



SENTRON, Switch disconnector 3LD, emergency switching-off switch, 3- pole, lu: 25 A, operating power / at AC-23 A 400 V: 9.5 kW, front-mounted, rotary operating mechanism, Red / yellow, 4-hole mounting of the handle

Model		
product brand name	SENTRON	
product designation	Switch disconnector	
design of the product	EMERGENCY-STOP switch	
display version for switch position indicator manual operation	1 ON - 0 OFF	
type of switch	front mounted	
design of the actuating element	Short rotary knob	
color of the actuating element	red	
design of handle	rotary operating mechanism, red/yellow	
type of the driving mechanism motor drive	No	
General technical data		
number of poles	3	
size of switch disconnector	2	
mechanical service life (operating cycles) typical	100 000	
electrical endurance (operating cycles)		
• at AC-23 A at 690 V	6 000	
operating frequency maximum	50 1/h	
degree of pollution	3	
Voltage		
insulation voltage rated value	690 V	
surge voltage resistance rated value	6 kV	
operating voltage		
at AC rated value	690 V	
operating frequency rated value		
• minimum	50 Hz	
• maximum	60 Hz	
Protection class		
protection class IP	IP65	
degree of protection NEMA rating	1, 3R, 4X, 12	
protection class IP on the front	IP65	
Dissipation		
power loss [W] for rated value of the current at AC in hot operating state per pole	1.1 W	
Main circuit		
operational current		
• at AC-21 at 690 V rated value	25 A	
• at AC-21 A at 240 V rated value	25 A	
• at AC-21 A at 400 V rated value	25 A	
• at AC-21 A at 440 V rated value	25 A	

at AC-23 A at 400 V rated value	20 A
operating power	2071
at AC-23 A at 240 V rated value	5 kW
at AC-23 A at 240 V rated value      at AC-23 A at 400 V rated value	10 kW
at AC-23 A at 400 V rated value      at AC-23 A at 440 V rated value	9.5 kW
at AC-23 A at 440 V rated value     at AC-23 A at 690 V rated value	10 kW
at AC-25 A at 690 V rated value     at AC-3 at 240 V rated value	4 kW
at AC-3 at 400 V rated value      at AC-3 at 400 V rated value	8 kW
at AC-3 at 400 V rated value      at AC-3 at 690 V rated value	7.5 kW
Auxiliary circuit	7.5 KW
number of CO contacts for auxiliary contacts	0
	0
number of NC contacts for auxiliary contacts	0
number of NO contacts for auxiliary contacts	500 V
operating voltage of auxiliary contacts at AC maximum continuous current of the auxiliary contact rated value	10 A
insulation voltage of the auxiliary switch rated value	500 V
Suitability	300 V
	Von
suitability for use main switch	Yes Yes
suitability for use switch disconnector suitability for use EMERGENCY OFF switch	Yes
suitability for use EMERGENCY OFF SWITCH	Yes
suitability for use safety switch	Yes
Product details	res
product details product feature can be locked into OFF position	Yes
accessories	
product extension optional	
motor drive	No
voltage trigger	No
number of connectable NC contacts for auxiliary contacts attachable maximum	3
number of connectable NO contacts for auxiliary contacts attachable maximum	3
number of connectable CO contacts for auxiliary contacts attachable maximum	0
number of bracket locks maximum	3
hasp thickness of the bracket locks	4 8 mm
Short circuit	
conditional short-circuit current with line-side fuse	
protection	50 kA
at 690 V by gG fuse rated value    ot through current with closed switch	JU NA
let-through current with closed switch  • at 240 V for combination switch + gG fuse maximum	3.5 kA
	3.5 KA
<ul> <li>at 440 V for combination switch + gG fuse maximum</li> <li>at 690 V for combination switch + gG fuse maximum</li> </ul>	3.5 KA 4 KA
permissible	7 (0)
I2t value with closed switch	
• at 240 V for combination switch + gG fuse maximum	4 kA2.s
<ul> <li>at 440 V for combination switch + gG fuse maximum</li> </ul>	4 kA2.s
• at 690 V for combination switch + gG fuse maximum	4 kA2.s
design of the fuse link	
• for short-circuit protection of the main circuit required	fuse gL/gG: 25 A
• for short-circuit protection of the auxiliary switch required	fuse gL/gG: 10 A
operational current of upstream fuse rated value	25 A
according UL	
operational current at AC according to UL 508/UL 60947-4-1 rated value	25 A
operating voltage at AC at 50/60 Hz according to UL 508/UL 60947-4-1 rated value	600 V
active power [hp] at AC at 480 V according to UL 508/UL 60947-4-1 rated value	10
active power [hp] at AC at 600 V according to UL 508/UL 60947-4-1 rated value	15
short-time withstand current (SCCR) at 600 V according to	5 kA

UL 508/UL 60947-4-1	
continuous current of upstream fuse according to UL rated	50 A
value	
type of fuse according to UL	RK5
Connections	
AWG number as coded connectable conductor cross section solid maximum	
•	8
•	14
type of connectable conductor cross-sections for copper conductor	
• solid	1x (1,516mm²)
<ul> <li>finely stranded with core end processing</li> </ul>	1x (1,510mm²)
stranded	1x (1,516mm²)
type of connectable conductor cross-sections for auxiliary contacts	
● solid	lateral auxiliary switch 2x (0,75 2,5mm²), 1x 4mm²; front auxiliary switch 1x (0,75 2,5mm²)
finely stranded with core end processing	lateral auxiliary switch 2x (0,75 1,5mm²), 1x 2,5mm²; front auxiliary switch 1x 2,5mm²
stranded	lateral auxiliary switch 2x (0,75 2,5mm²), 1x 4mm²; front auxiliary switch 1x (0,75 2,5mm²)
type of electrical connection	
for main current circuit	box terminal
for auxiliary contacts	connection terminals
Mechanical Design	
height	84 mm
width	67 mm
depth	92.5 mm
type of device	fixed mounting
fastening method	Built-in unit fixed-mounted version
fastening method	
<ul> <li>4-hole front mounting</li> </ul>	Yes
<ul> <li>front mounting with central attachment</li> </ul>	No
rail mounting	No
net weight	187 g
Environmental conditions	
ambient temperature during operation	
• minimum	-25 °C
maximum	55 °C
ambient temperature during storage	
• minimum	-25 °C
maximum	55 °C
Approvals Certificates	
General Product Approval	



Confirmation









**General Product Approval** 

Marine / Shipping

other

Miscellaneous









Miscellaneous

other Environment

<u>Confirmation</u> <u>Environmental Confirmations</u>

Environmental Confirmations

## Further information

Information on the packaging

https://support.industry.siemens.com/cs/ww/en/view/109813875

Information- and Downloadcenter (Catalogs, Brochures,...)

http://www.siemens.com/lowvoltage/catalogs

Industry Mall (Online ordering system)

https://mall.industry.siemens.com/mall/en/en/Catalog/product?mlfb=3LD2103-0TK53

Service&Support (Manuals, Certificates, Characteristics, FAQs,...)

https://support.industry.siemens.com/cs/ww/en/ps/3LD2103-0TK53

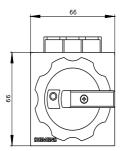
Image database (product images, 2D dimension drawings, 3D models, device circuit diagrams, ...) <a href="http://www.automation.siemens.com/bilddb/cax">http://www.automation.siemens.com/bilddb/cax</a> en.aspx?mlfb=3LD2103-0TK53

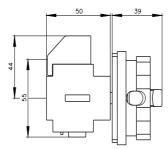
**CAx-Online-Generator** 

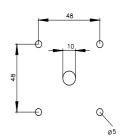
http://www.siemens.com/cax

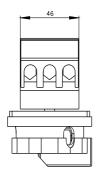
Tender specifications

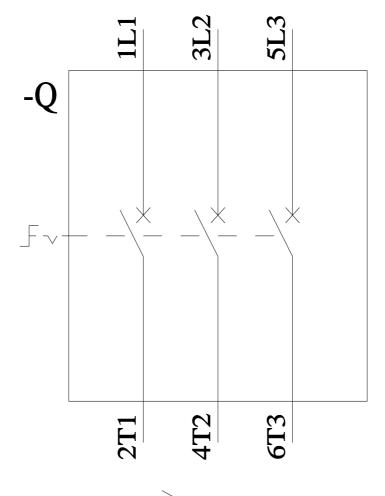
http://www.siemens.com/specifications

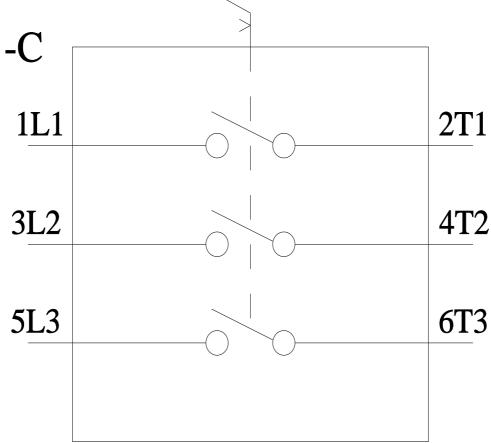












last modified: 6/20/2023 🖸